ECLISSE SYNTESIS® LINE BATTENTE

INCLINED

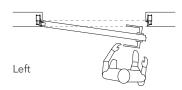


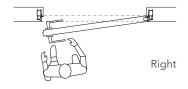
ECLISSE SYNTESIS® LINE BATTENTE can also be produced with a sloping header.

The ideal solution for sloping ceilings, attics or understair spaces.

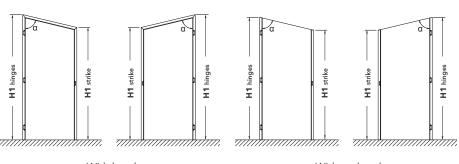
PULL DOOR

The frame is available only for pull version for solid and stud walls.





ECLISSE SYNTESIS® LINE BATTENTE INCLINED can be realized with different angles (α), both with or without header.



With header

Without header

NOTES

- ▶ Available with or without header (same price).
- ► Angle **a** from 60° to 89°.
- ▶ Hinges are always on the higher side.
- ▶ H1 = overall height of the frame.
- ► Supplied as standard with 3 hinges. Max. door panel weight with 3 hinges: 50 kg.
- ▶ Available upon request with 4 hinges. Max. door panel weight with 4 hinges: 65 kg.
- ▶ Install at finished floor level.



Sliding pocket door systems